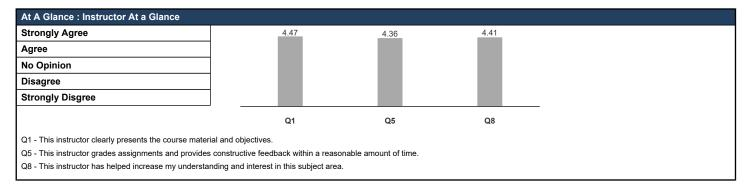
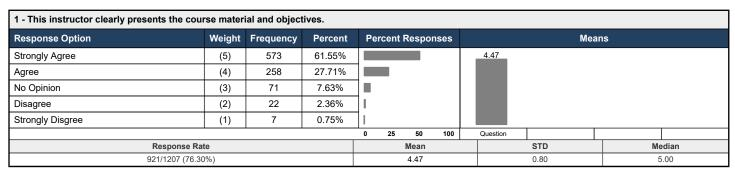
Level: Eastern New Mexico University - Roswell

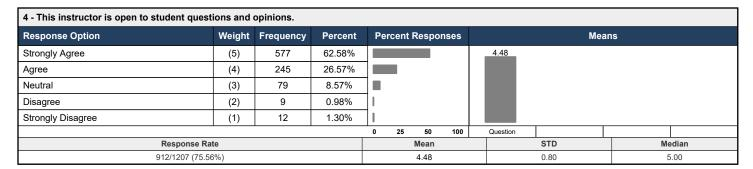


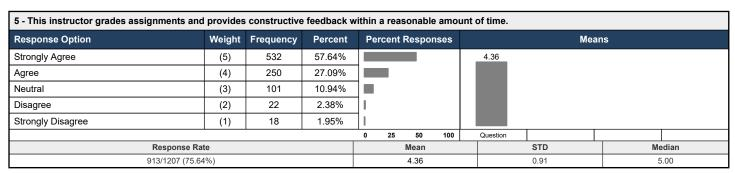


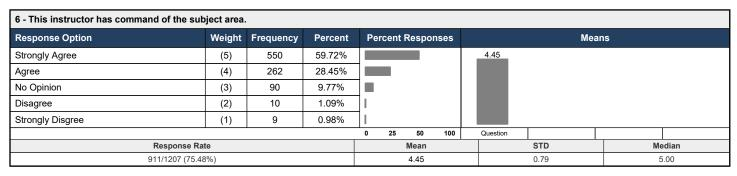
2 - This instructor creates an environment that is unbiased and conducive to learning. Care and concern for student progress are demonstrated.									
Response Option	Weight	Frequency	Percent	Percent Responses	Means				
Strongly Agree	(5)	578	62.49%		4.48				
Agree	(4)	241	26.05%		_				
No Opinion	(3)	85	9.19%		_				
Disagree	(2)	11	1.19%]	_				
Strongly Disgree	(1)	10	1.08%	1					
				0 25 50 100	Question				
Response Rate				Mean	STD	Median			
915/1207 (75.81%)				4.48	0.80	5.00			

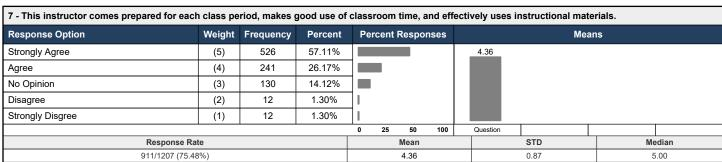
3 - This instructor encourages students to think critically and creatively												
Response Option	Weight	Frequency	Percent	Pe	rcent	Respo	nses	Means				
Strongly Agree	(5)	576	62.95%					4.49				
Agree	(4)	236	25.79%									
Neutral	(3)	88	9.62%									
Disagree	(2)	5	0.55%	1								
Strongly Agree	(1)	10	1.09%	1								
				0	25	50	100	Question				
Response Rate				Mean					STD		Median	
906/1207 (75.06%)				4.49					0.78		5.00	

Level: Eastern New Mexico University - Roswell

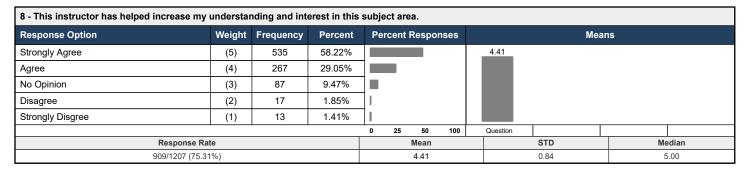


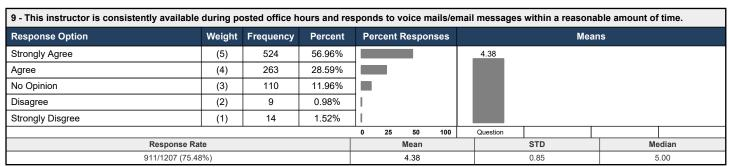


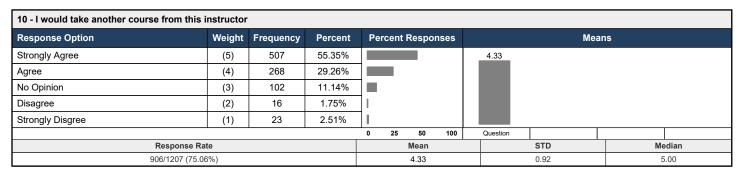


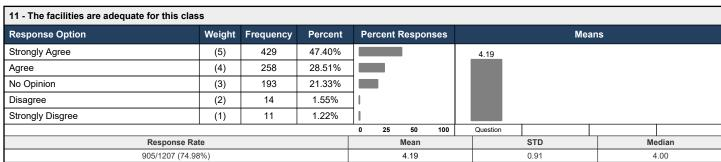


Level: Eastern New Mexico University - Roswell

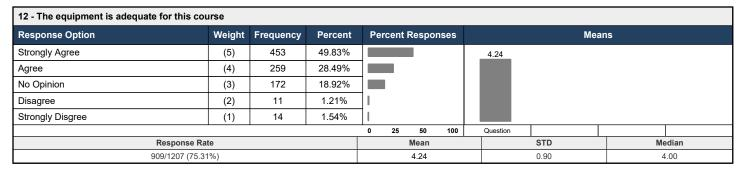


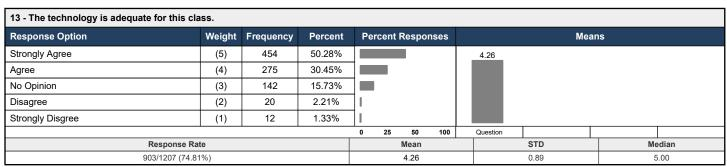


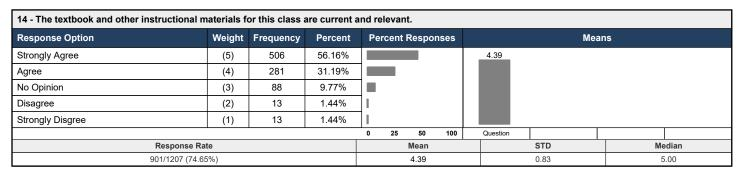




Level: Eastern New Mexico University - Roswell







15 - The workload and pace of the course are appropriate.										
Response Option	Weight	Frequency	Percent	Percent Responses	;	Means				
Strongly Agree	(5)	486	53.35%			4.31				
Agree	(4)	283	31.06%							
No Opinion	(3)	91	9.99%							
Disagree	(2)	37	4.06%	1						
Strongly Disgree	(1)	14	1.54%	1						
				0 25 50 10	0	Question				
Response Rate				Mean		STD		Median		
911/1207 (75.48%)				4.31			0.92	5.00		

Mean of Means Calculations	Mean		
Mean of Means	4.37		