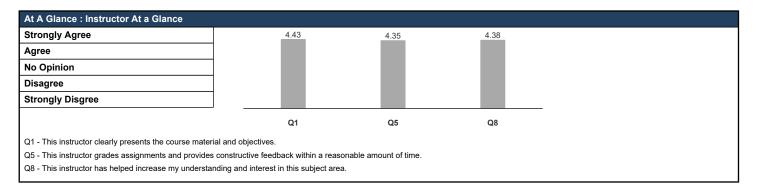
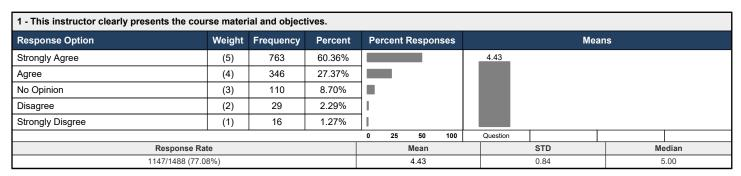
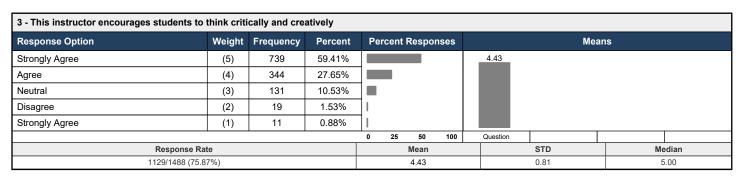
**Level:** Eastern New Mexico University - Roswell

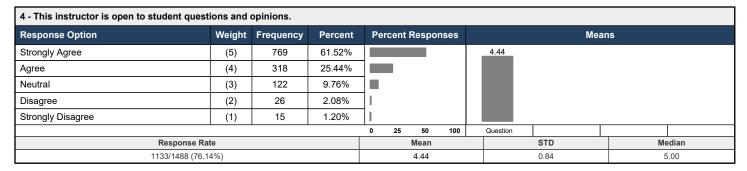


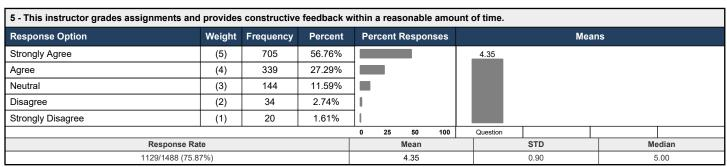


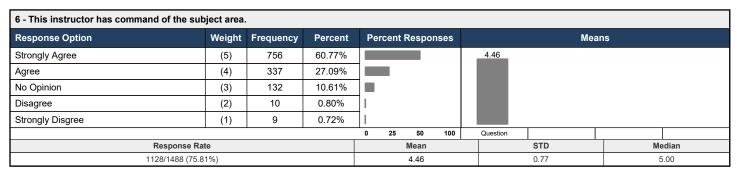
2 - This instructor creates an environment that is unbiased and conducive to learning. Care and concern for student progress are demonstrated.										
Response Option	Weight	Frequency	Percent	Percent Responses	Means					
Strongly Agree	(5)	740	59.49%		4.44					
Agree	(4)	351	28.22%		_					
No Opinion	(3)	121	9.73%		_					
Disagree	(2)	20	1.61%	I	_					
Strongly Disgree	(1)	12	0.96%	I						
				0 25 50 100	Question					
Response Ra			Mean	STD	Median					
1129/1488 (75.8	7%)			4.44	0.81	5.00				

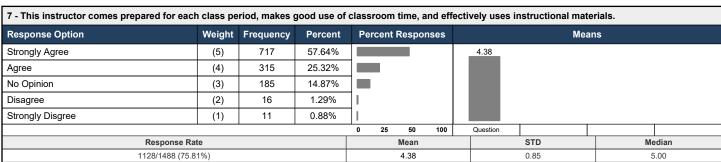


**Level:** Eastern New Mexico University - Roswell

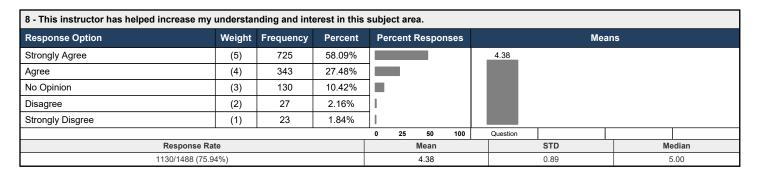






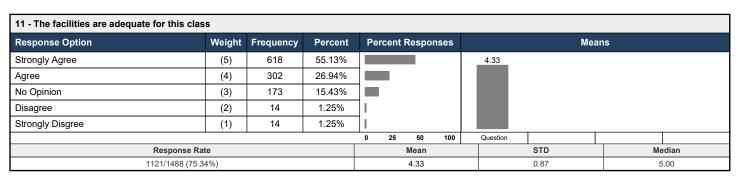


**Level:** Eastern New Mexico University - Roswell

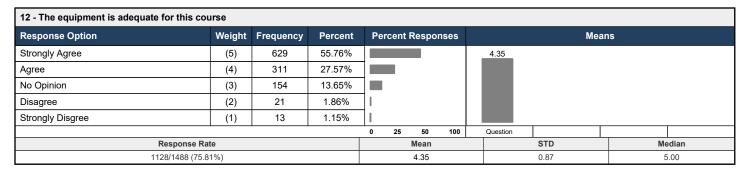


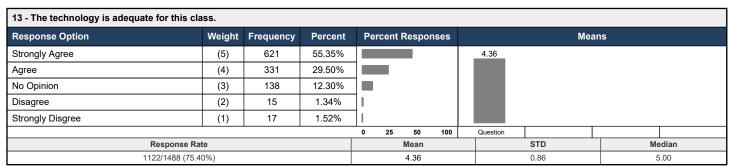
9 - This instructor is consistently available during posted office hours and responds to voice mails/email messages within a reasonable amount of time.									
Response Option	Weight	Frequency	Percent	Percent Responses	Means				
Strongly Agree	(5)	689	55.43%		4.31				
Agree	(4)	316	25.42%		_				
No Opinion	(3)	187	15.04%		_				
Disagree	(2)	32	2.57%	ı	_				
Strongly Disgree	(1)	19	1.53%	1					
	•			0 25 50 100	Question				
Response Ra			Mean	STD	Median				
1127/1488 (75.7	4%)			4.31	5.00				

10 - I would take another course from this instructor									
Response Option	Weight	Frequency	Percent	Percent Responses	Means				
Strongly Agree	(5)	723	58.07%		4.32				
Agree	(4)	308	24.74%						
No Opinion	(3)	146	11.73%						
Disagree	(2)	26	2.09%	I					
Strongly Disgree	(1)	42	3.37%	ı					
				0 25 50 100	Question				
Response Rate			Mean	STD	Median				
1128/1488 (75.81%)				4.32	0.99	5.00			



**Level:** Eastern New Mexico University - Roswell





14 - The textbook and other instructional materials for this class are current and relevant.												
Response Option	Weight	Frequency	Percent	Per	rcent l	Respo	nses	Means				
Strongly Agree	(5)	657	58.56%					4.43	_			
Agree	(4)	334	29.77%									
No Opinion	(3)	101	9.00%									
Disagree	(2)	17	1.52%	1								
Strongly Disgree	(1)	13	1.16%	ı								
				0	25	50	100	Questi	on			
Response Rate					Mean			STD		М	edian	
1122/1488 (75.4	0%)			4.43					0.81		5.00	

15 - The workload and pace of the course are appropriate.									
Response Option	Weight	Frequency	Percent	Percent Responses	Means				
Strongly Agree	(5)	619	54.78%		4.34				
Agree	(4)	353	31.24%						
No Opinion	(3)	105	9.29%						
Disagree	(2)	33	2.92%	I					
Strongly Disgree	(1)	20	1.77%	I					
				0 25 50 100	Question				
Response Rate				Mean	STD	Median			
1130/1488 (75.9			4.34	0.89	5.00				

Mean of Means Calculations	Mean		
Mean of Means	4.38		