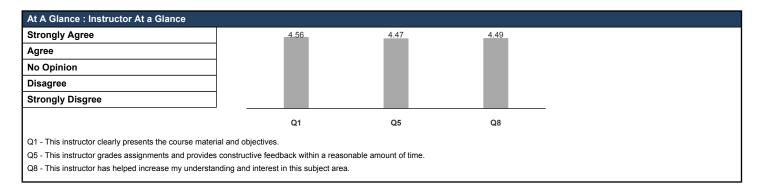
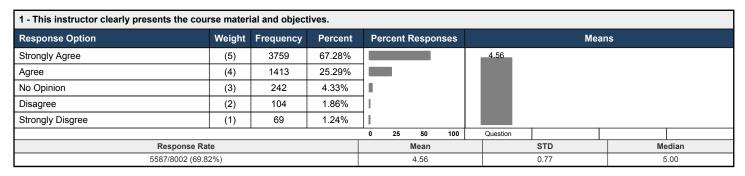
**Level:** Eastern New Mexico University - Roswell





2 - This instructor creates an environment	that is un	biased and c	onducive to	learning. Care and conc	ern for student progress are d	emonstrated.		
Response Option	Weight	Frequency	Percent	Percent Responses	Means			
Strongly Agree	(5)	3676	66.53%		4.54			
Agree	(4)	1391	25.18%		_			
No Opinion	(3)	310	5.61%		_			
Disagree	(2)	77	1.39%	I	_			
Strongly Disgree	(1)	71	1.29%	I				
				0 25 50 100	Question			
Response Ra	te			Mean	STD	Median		
5525/8002 (69.0	5%)			4.54	0.77	5.00		

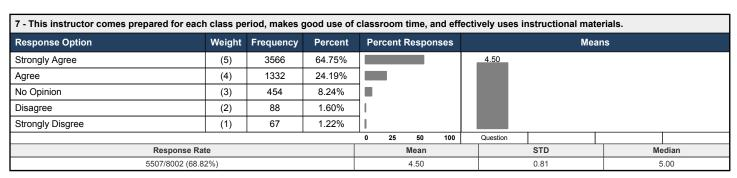
3 - This instructor encourages students to think critically and creatively											
Response Option	Weight	Frequency	Percent	Percent Responses	ins						
Strongly Agree	(5)	3699	67.28%			4.55					
Agree	(4)	1320	24.01%								
Neutral	(3)	351	6.38%								
Disagree	(2)	74	1.35%	I							
Strongly Agree	(1)	54	0.98%	1							
				0 25 50 100		Question					
Resi	ponse Rate			Mean			STD	Median			
5498/8		4.55			0.76	5.00					

**Level:** Eastern New Mexico University - Roswell

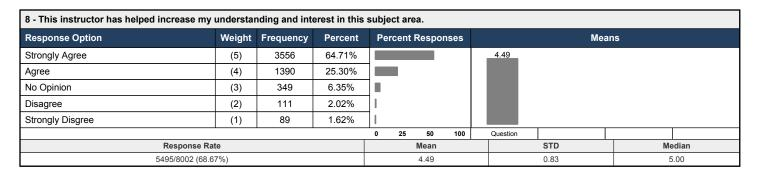
4 - This instructor is open to student questions and opinions.											
Response Option	Weight	Frequency	Percent	Percent Responses	Means						
Strongly Agree	(5)	3719	67.51%		4.56						
Agree	(4)	1348	24.47%								
Neutral	(3)	323	5.86%								
Disagree	(2)	55	1.00%	ı							
Strongly Disagree	(1)	64	1.16%	ı							
				0 25 50 100	Question						
Response Ra			Mean	STD	Median						
5509/8002 (68.8			4.56	0.75	5.00						

5 - This instructor grades assignments and provides constructive feedback within a reasonable amount of time.											
Response Option	Weight	Frequency	Percent	Percent Res	sponses	Means					
Strongly Agree	(5)	3518	63.86%			4.47					
Agree	(4)	1355	24.60%								
Neutral	(3)	425	7.71%								
Disagree	(2)	110	2.00%	1							
Strongly Disagree	(1)	101	1.83%	1							
				0 25 5	50 100	Question					
Response Ra			Me	an		STD	Median				
5509/8002 (68.		4.4	47		0.86	5.00					

6 - This instructor has command of the subject area.											
Response Option	Weight	Frequency	Percent	Percent Responses	Means						
Strongly Agree	(5)	3644	66.12%		4.54						
Agree	(4)	1385	25.13%		_						
No Opinion	(3)	370	6.71%		_						
Disagree	(2)	53	0.96%	ı	_						
Strongly Disgree	(1)	59	1.07%	1							
				0 25 50 100	Question						
Response Ra			Mean	STD	Median						
5511/8002 (68.8			4.54	0.75	5.00						



**Level:** Eastern New Mexico University - Roswell



9 - This instructor is consistently available	during po	osted office h	ours and re	sponds	s to vo	oice m	ails/ei	mail messages	within a reason	able amount of	time.
Response Option	Weight	Frequency	Percent	Perc	cent R	espor	ises	Means			
Strongly Agree	(5)	3441	62.53%					4.46			
Agree	(4)	1393	25.31%								
No Opinion	(3)	525	9.54%								
Disagree	(2)	73	1.33%	ı							
Strongly Disgree	(1)	71	1.29%	ı							
				0	25	50	100	Question			
Response Ra		Mean					STD	Me	dian		
5503/8002 (68.7	7%)			4.46					0.82	5	.00

Response Option	Weight	Frequency	Percent	Perc	cent R	espon	ses		Mea	ns	
Strongly Agree	(5)	3532	64.19%					4.45			
Agree	(4)	1302	23.66%								
No Opinion	(3)	408	7.42%								
Disagree	(2)	123	2.24%	ı							
Strongly Disgree	(1)	137	2.49%	ı							
				0	25	50	100	Question			
Response Rate						Mean			STD	Me	edian
5502/8002 (68.76%)					4.45 0.91				Ę	5.00	

11 - The facilities are adequate for this class												
Response Option	Weight	Frequency	Percent	Pe	rcent	Respo	nses			Ме	ans	
Strongly Agree	(5)	3371	61.51%					4.4	7			
Agree	(4)	1501	27.39%									
No Opinion	(3)	482	8.80%									
Disagree	(2)	58	1.06%	1								
Strongly Disgree	(1)	68	1.24%	1								
				0	25	50	100	Ques	tion			
Response Rate						Mean				STD	М	edian
5480/8002 (68.48%)						4.47				0.80		5.00

**Level:** Eastern New Mexico University - Roswell

12 - The equipment is adequate for this course											
Response Option	Weight	Frequency	Percent	Percent Responses	Means						
Strongly Agree	(5)	3342	60.95%		4.46						
Agree	(4)	1554	28.34%		_						
No Opinion	(3)	437	7.97%		_						
Disagree	(2)	77	1.40%	I	_						
Strongly Disgree	(1)	73	1.33%	ı							
				0 25 50 100	Question						
Response R	ate			Mean	STD	Median					
5483/8002 (68	52%)			4.46	0.81	5.00					

13 - The technology is adequate for this class.											
Response Option	Weight	Frequency	Percent	Perce	nt Respo	nses		Mea	ns		
Strongly Agree	(5)	3336	60.80%				4.46				
Agree	(4)	1553	28.30%								
No Opinion	(3)	439	8.00%								
Disagree	(2)	85	1.55%	ı							
Strongly Disgree	(1)	74	1.35%	ı							
				0 2	5 50	100	Question				
Response F	Mean				STD	Median					
5487/8002 (68.57%)					4.46			0.81	5	.00	

14 - The textbook and other instructional m	14 - The textbook and other instructional materials for this class are current and relevant.											
Response Option	Weight	Frequency	Percent	Percent Responses	Means							
Strongly Agree	(5)	3402	61.91%		4.49							
Agree	(4)	1608	29.26%		_							
No Opinion	(3)	343	6.24%									
Disagree	(2)	72	1.31%	I								
Strongly Disgree	(1)	70	1.27%	I								
				0 25 50 100	Question							
Response Ra	te			Mean	STD Median							
5495/8002 (68.6	7%)			4.49	0.78 5.00							

15 - The workload and pace of the course are appropriate.												
Response Option	Weight	Frequency	Percent	Percent	Respor	nses	s Means					
Strongly Agree	(5)	3367	61.22%				4.46					
Agree	(4)	1583	28.78%									
No Opinion	(3)	334	6.07%									
Disagree	(2)	130	2.36%	1								
Strongly Disgree	(1)	86	1.56%	1								
				0 25	50	100	Question					
Response Rate					Mean			STD	Median			
5500/8002 (68.73%)					4.46			0.84	5.00			

Mean of Means Calculations	Mean		
Mean of Means	4.50		