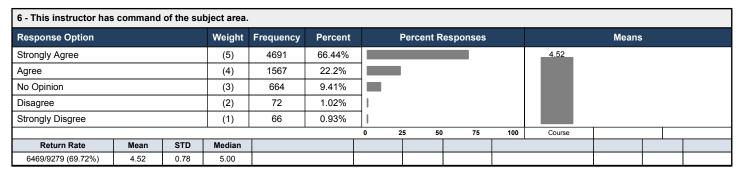


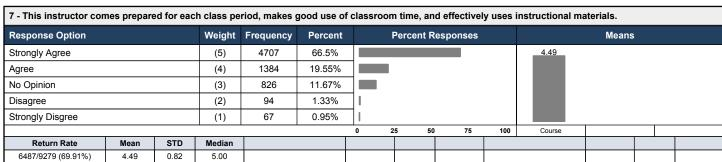
Bereit Greek			387. 1. 1.4		B			. B					
Response Option			Weight	Frequency	Percent		Percen	it Res	sponses			Means	
Strongly Agree			(5)	4800	67.4%						4.53		
Agree			(4)	1533	21.52%								
No Opinion			(3)	632	8.87%								
Disagree			(2)	90	1.26%	ı							
Strongly Disgree			(1)	67	0.94%	ı							
			'	'		0	25	50	75	100	Course		
Return Rate	Mean	STD	Median										
6525/9279 (70.32%)	4.53	0.78	5.00										

3 - This instructor end	ourages st	udents to	think criti	cally and crea	atively										
Response Option			Weight	Frequency	Percent		Perc	ent R	espons	es			Means	;	
Strongly Agree			(5)	4799	67.83%							4.53			
Agree			(4)	1436	20.3%										
Neutral			(3)	688	9.72%										
Disagree			(2)	94	1.33%	ı									
Strongly Agree			(1)	58	0.82%	ı									
			•			0	25	50	7:	5	100	Course			
Return Rate	Mean	STD	Median												
6475/9279 (69.78%)	4.53	0.79	5.00												

4 - This instructor is o	pen to stud	lent ques	tions and	opinions.											
Response Option			Weight	Frequency	Percent		Pe	rcent F	Respo	nses			Means	s	
Strongly Agree			(5)	4900	69.39%							4.56			
Agree			(4)	1446	20.48%										
Neutral			(3)	584	8.27%										
Disagree			(2)	67	0.95%	1									
Strongly Disagree			(1)	65	0.92%	1									
						0	25	50	0	75	100	Course			
Return Rate	Mean	STD	Median												
6471/9279 (69.74%)	4.56	0.76	5.00												

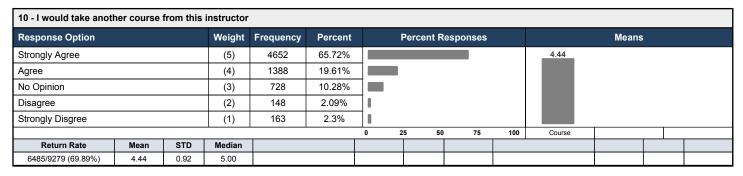
5 - This instructor gra	ides assign	ments an	d provides	constructive	feedback v	within a re	asonab	le am	ount of t	ime.				
Response Option			Weight	Frequency	Percent		Percent	Res	ponses			Means	;	
Strongly Agree			(5)	4559	64.44%						4.43			
Agree			(4)	1430	20.21%									
Neutral			(3)	787	11.12%									
Disagree			(2)	158	2.23%									
Strongly Disagree			(1)	141	1.99%	ı								
						0	25	50	75	100	Course			
Return Rate	Mean	STD	Median											
6483/9279 (69.87%)	4.43	0.92	5.00											

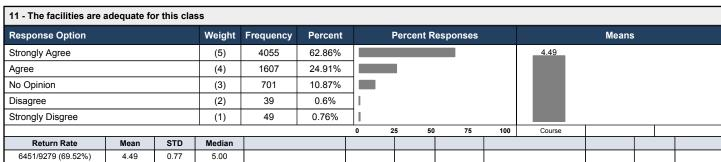




8 - This instructor has	s helped inc	rease my	understa	nding and into	erest in this	subject	t area								
Response Option			Weight	Frequency	Percent		Per	cent R	espons	ses			Mean	s	
Strongly Agree			(5)	4679	66.14%							4.48			
Agree			(4)	1461	20.65%										
No Opinion			(3)	698	9.87%										
Disagree			(2)	147	2.08%										
Strongly Disgree			(1)	89	1.26%	ı									
			•			0	25	50) 7	75	100	Course			
Return Rate	Mean	STD	Median												
6479/9279 (69.82%)	4.48	0.85	5.00												

9 - This instructor is	consistently	available	during po	sted office h	ours and re	sponds to	voice n	nails/e	email m	essages	s within a reaso	onable amou	unt of t	ime.	
Response Option			Weight	Frequency	Percent		Percent	Resp	onses			Means	;		
Strongly Agree			(5)	4359	61.66%						4.42				
Agree			(4)	1550	21.93%										
No Opinion			(3)	1016	14.37%										
Disagree			(2)	74	1.05%	ı									
Strongly Disgree			(1)	70	0.99%	ı									
			•			0	25	50	75	100	Course				
Return Rate	Mean	STD	Median								_				
6477/9279 (69.8%)	4.42	0.84	5.00												





12 - The equipment is	adequate f	or this co	urse												
Response Option			Weight	Frequency	Percent		Per	cent R	lespons	ses			Means	5	
Strongly Agree			(5)	4038	62.55%							4.48			
Agree			(4)	1644	25.46%										
No Opinion			(3)	659	10.21%										
Disagree			(2)	61	0.94%	1									
Strongly Disgree			(1)	54	0.84%	ı									
			•			0	25	50) 7	75	100	Course			
Return Rate	Mean	STD	Median												
6456/9279 (69.58%)	4.48	0.78	5.00												

13 - The technology is	s adequate	for this cl	ass.												
Response Option			Weight	Frequency	Percent		Perc	cent R	espon	ses			Means	;	
Strongly Agree			(5)	4048	62.62%							4.48			
Agree			(4)	1660	25.68%										
No Opinion			(3)	628	9.72%										
Disagree			(2)	74	1.14%	ı									
Strongly Disgree			(1)	54	0.84%	ı									
			•			0	25	50)	75	100	Course			
Return Rate	Mean	STD	Median									_			
6464/9279 (69.66%)	4.48	0.78	5.00												

14 - The textbook and	other instr	uctional r	naterials f	or this class a	are current	and rele	evant.							
Response Option			Weight	Frequency	Percent		Per	cent R	lesponse	5		Means	;	
Strongly Agree			(5)	4137	63.99%						4.51			
Agree			(4)	1676	25.92%									
No Opinion			(3)	503	7.78%									
Disagree			(2)	89	1.38%	ı								
Strongly Disgree			(1)	60	0.93%	ı								
						0	25	50	75	100	Course			
Return Rate	Mean	STD	Median											
6465/9279 (69.67%)	4.51	0.77	5.00											

15 - The workload and	pace of th	e course	are approp	oriate.									
Response Option			Weight	Frequency	Percent		Percent I	Responses			Means	;	
Strongly Agree			(5)	4114	63.6%					4.48			
Agree			(4)	1680	25.97%								
No Opinion			(3)	455	7.03%								
Disagree			(2)	128	1.98%	ı							
Strongly Disgree			(1)	92	1.42%	ı							
						0	25 5	0 75	100	Course			
Return Rate	Mean	STD	Median										
6469/9279 (69.72%)	4.48	0.82	5.00										

Mean of Means Calculations	Mean	
Mean of Means	4.49	