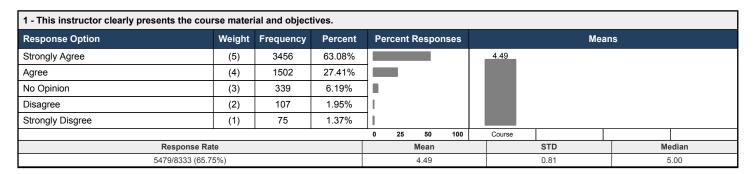
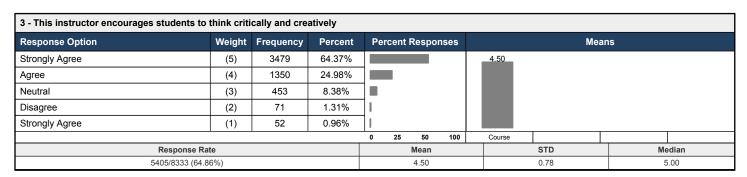
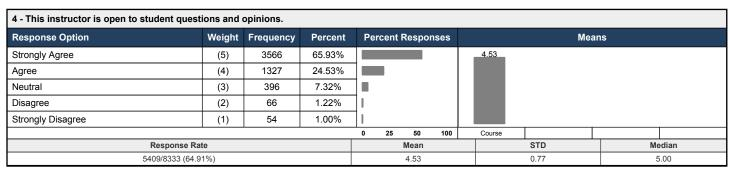
Level: Eastern New Mexico University - Roswell

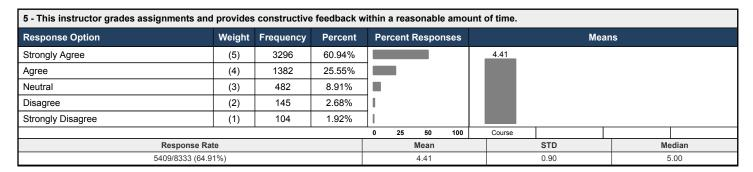


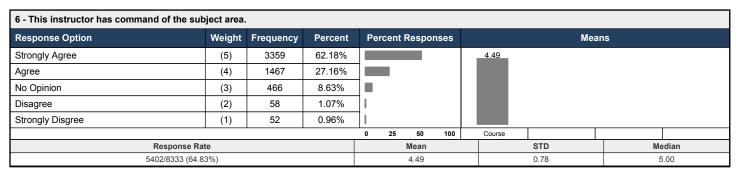
2 - This instructor creates an environment that is unbiased and conducive to learning. Care and concern for student progress are demonstrated.												
Response Option	Weight	Frequency	Percent	Percent Responses				Means				
Strongly Agree	(5)	3462	63.62%					4.50				
Agree	(4)	1438	26.42%									
No Opinion	(3)	412	7.57%									
Disagree	(2)	59	1.08%	1								
Strongly Disgree	(1)	71	1.30%	1								
				0	25	50	100	Course				
Response Rate						Mean			STD	Me	Median	
5442/8333 (65.31%)						4.50			0.79	5.00		

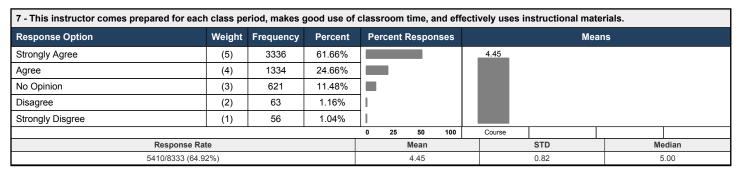


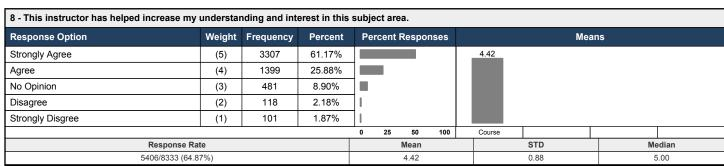


Level: Eastern New Mexico University - Roswell

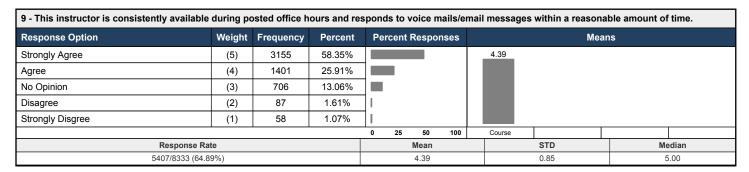


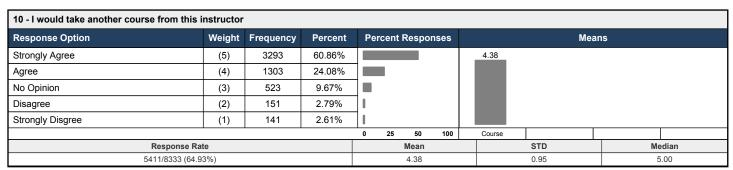


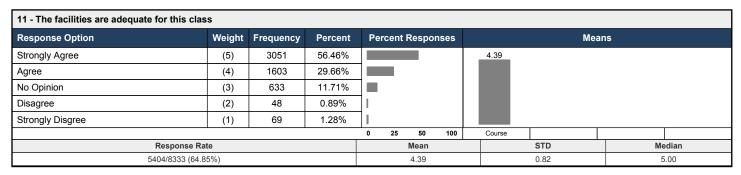


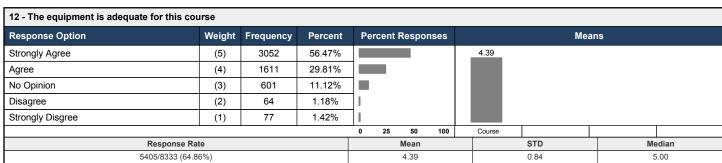


Level: Eastern New Mexico University - Roswell

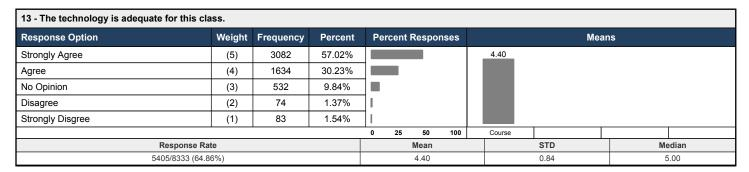








Level: Eastern New Mexico University - Roswell



14 - The textbook and other instructional materials for this class are current and relevant.												
Response Option	Weight	Frequency	Percent	Percent	Respo	nses	Means					
Strongly Agree	(5)	3157	58.33%				4.44					
Agree	(4)	1654	30.56%									
No Opinion	(3)	470	8.68%									
Disagree	(2)	79	1.46%] I								
Strongly Disgree	(1)	52	0.96%	1								
	•			0 25	50	100	Course					
Response Rate					Mean	_		STD	Median			
5412/8333 (64.95%)					4.44			0.79	5.00			

15 - The workload and pace of the course are appropriate.													
Response Option	Weight	Frequency	Percent	Percent Responses			Means						
Strongly Agree	(5)	3154	58.23%					4.4					
Agree	(4)	1625	30.00%										
No Opinion	(3)	427	7.88%										
Disagree	(2)	121	2.23%	ı									
Strongly Disgree	(1)	89	1.64%	1									
				0	25	50	100	Cour	se				
Response Rate					Mean				STD		М	edian	
5416/8333 (64.99%)					4.41				0.85			5.00	